Eberle Design Inc.

Loop MonitorTM Series TS2 Inductive Loop Detector



EBERLE DESIGN INC.

0998 © Copyright EDI 1999

WHAT IS A LOOP MONITORTM?

- ◆ The LM series Loop Monitor[™] from EDI takes vehicle detection one step further...
 - » It not only indicates vehicle presence with great accuracy and reliability, but also monitors the condition of the loop for diagnostic purposes.

DETECTION FEATURES

- Automatic Tuning
 - » Tunes on power up and after mode, sensitivity or frequency change.
 - » Fulltime environmental tracking compensates for changes in ambient conditions.
 - » Fifteen Levels of Sensitivity
 - Allows the user to fine tune the loop monitor for a specific application.

DETECTION FEATURES

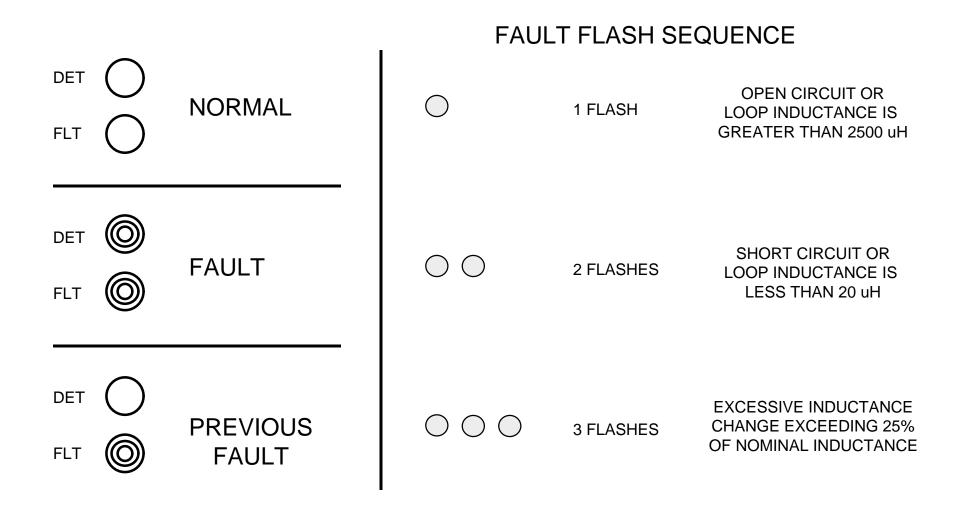
Four Loop Frequencies

- » Allows more choices for crosstalk avoidance.
- Three Operational Modes
 - » Short Presence, Long Presence or Pulse.
- Time Multiplexed Scanning
 - » Avoids crosstalk between adjacent loops connected to the same detector.
- Relay or Optically-Isolated Solid-State Outputs available.

- Separate Color-coded Detect and Fault LED Indicators
 - » Red for the Detect LED and Yellow for the Fault LED.
 - » The separation of the detect and fault LEDs allows easier determination of current and previous faults. The different colors differentiate the LEDs in the cabinet for improved readability.

- Loop Faults Indicated by Unique LED Flash Sequence
 - » Shorted Loop, Open Circuit Loop and Excessive Inductance Change.
 - » The flash sequences were chosen to enable the user to easily determine the type of fault just by counting the flashes.

LED OPERATION



- Fault Memory
 - » The Fault LED flash sequence indicates last loop fault that was detected.
 - » This feature can indicate the failure mode of an intermitant suspect loop.

♦ OTHER FEATURES

- » Delay and extension timing capability:
 - Each channel has separate delay and extension times which allow the user to program both delay and extension on a per channel basis. Also available on four channel version.
- » Separate System Count/Presence Outputs:
 - Allows collection of system data from the same loops as intersection calls. This facility is available on all single and dual channel Loop Monitors[™].

- Fully compatible with TS-1 detectors.
- 12 Volt Operation
 - » Power consumption is reduced significantly.
- Call outputs are fail-safe
 - » If the detector power supply fails, the outputs provide a constant call.
 - » This feature is useful when the BIU is not being used as it offers the same benefits as relay outputs.

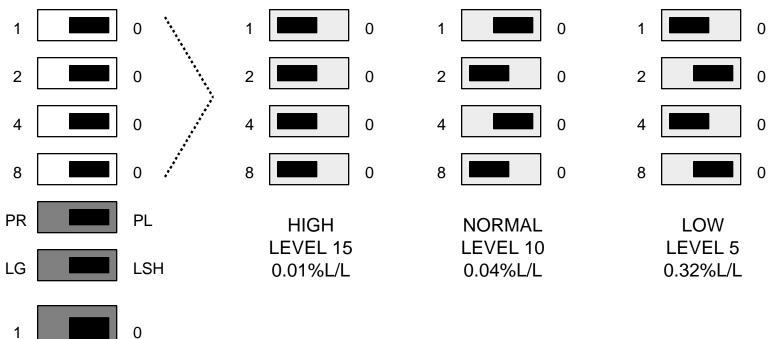
- Fault Monitor status is transmitted on a per channel basis to the detector BIU.
 - » Five Status conditions are presented to the controller:
 - Normal Operation
 - › Power failed or Watchdog failure
 - › Open Circuit Loop
 - > Short Circuit Loop
 - > Excessive Change in Inductance.

- Remote Reset from Controller
 - » Individual Loop monitors can be reset remotely by the controller via the detector BIU.
 - » This allows an attempt to reset suspect detectors without disturbing the operation of units performing normally.

- Time-Stamping of Detection Calls
 - » Each detection call is time-stamped with 1 millisecond resolution.
 - » This feature makes more accurate detection call information available for traffic data analysis.

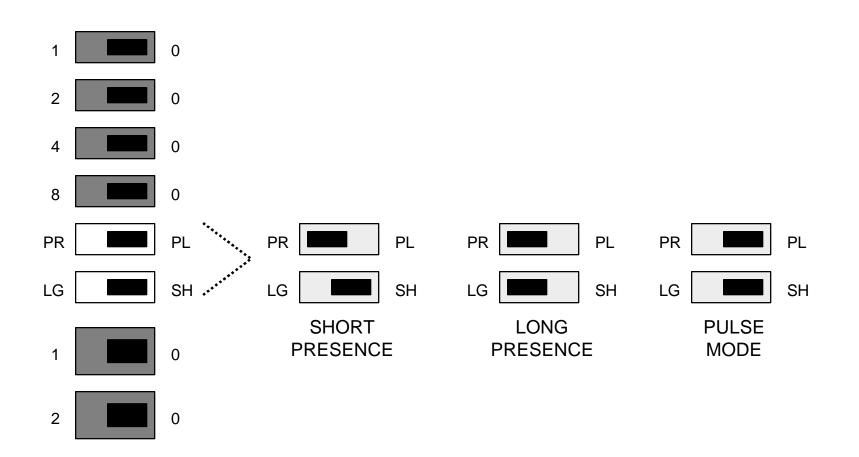
- Delay and Extension timing and Delay override are provided for downward compatibility with TS-1 cabinets.
- Output and Channel DETECT Led give a one second call whenever a switch setting is adjusted.
 - » This enables a call to be presented to the CU for testing purposes.

SENSITIVITY PROGRAMMING

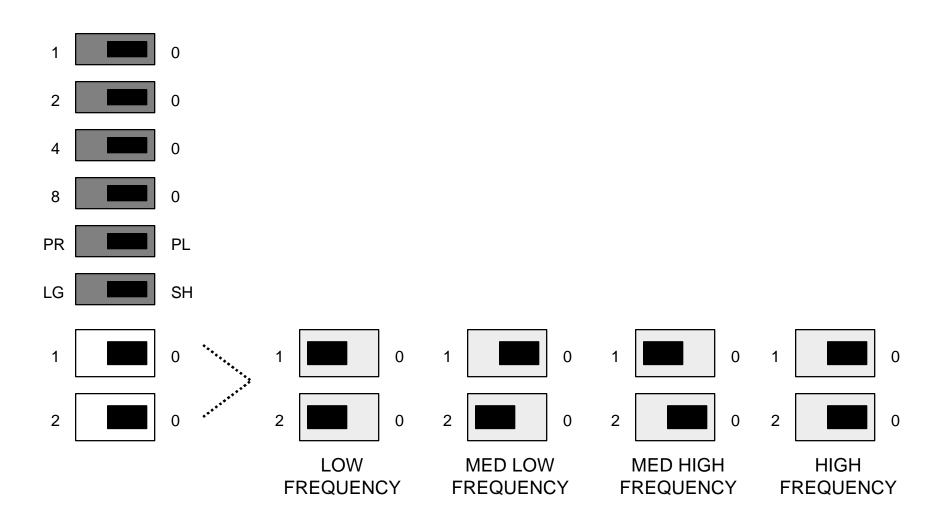




MODE PROGRAMMING



FREQUENCY PROGRAMMING



LM SERIES TS-2 PRODUCTS

- LM622t Two Channel
- LM622t Two Channel with Timing
- LM624 Four Channel
- LM624t Four Channel with Timing
- LM642t Two Channel with Timing and System Outputs
- LM642tm Two Channel with Timing and System Outputs via Separate Connector

EDI LOOP MONITORTM

Setting the Standard for Quality and Reliability

Eberle Design Inc.